Health, Safety and Environmental

P.O. Box 43646 • Lafayette, LA 70504-3646 Office: (337) 482-1840 Fax: (337) 482-5830

Université des Acadiens

University Driver Safety Requirements

We all know the importance of Safe Driving on our roads today. Attributing causes to accidents include (most commonly) Distracted Driving, Risky Driving Habits and understanding Road & Vehicle Safety.

To help keep our drivers safe, the University has a <u>University Driver Safety Program Policy</u>, which is enforced by the Office of Risk Management and the Louisiana Office of State Purchasing and Travel. UL Lafayette employees are expected to abide by these regulations, which address driver safety, control the use of vehicles on State business, reduce the State's exposure to liability, reduce loss expenses due to accidents, and achieve accountability.

Anyone driving on University Business in a state, personal, or rented vehicle is required to take the <u>"ORM Defensive Driving Online Course"</u>. This course is only accessible in the Cornerstone Training Platform. <u>Defensive Driving Training must be renewed every 3 years</u>. Because training is not applicable to everyone on campus and taken only if driving is part of your job duties, it is not assigned to all employees and taken only if applicable.

Attached is a directional sheet with instructions on how to complete this class correctly and without issue.

Notes to remember:

UNIVERSIT

- 1. If you posses an <u>out of state</u> drivers license, you must provide a copy of your driver history to the Safety Office (email: <u>safety@louisiana.edu</u>) after completing the course.
- 2. Any issues with your Official Driving History Report will be reported back to you and you will need to correct these issues with the Department of Motor Vehicles, for approval.
- 3. Following policy, high-risk drivers will not be permitted to drive on official University business.
- Undergraduate students (excluding Student labor) must have special permission to drive for University business, following the <u>Standard Operating Procedure</u>, and must request access to Cornerstone Training platform by completing the <u>UL Lafayette Temporary</u> <u>Account Application</u>.
- 5. Travel requests which include ground transportation will not be processed without an active (current) training completion in Cornerstone.
- 6. Once Defensive Driving Training is completed, please allow 72 hours for all systems to completely update (Cornerstone-Banner-ChromeRiver).

ACCESSING ORM DEFENSIVE DRIVING IN CORNERSTONE

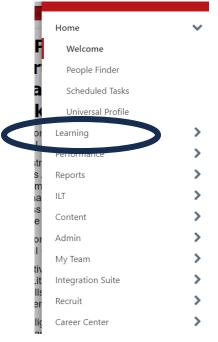
Access Cornerstone Home Page via ULink

https://louisiana.csod.com/samldefault.aspx?returnurl=%252fDeepLink%252fProcessRedirect.aspx%253fmodule% 253d50

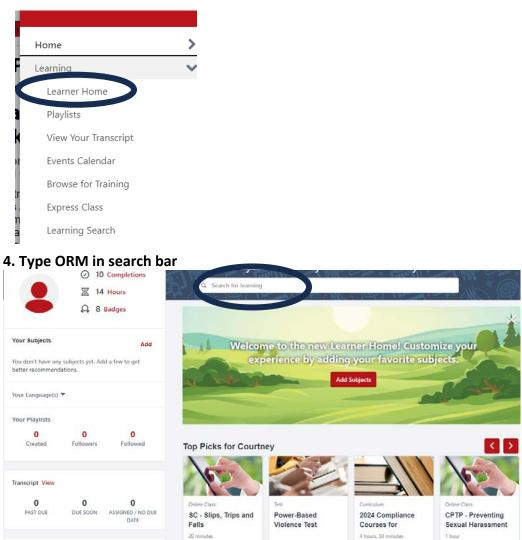
1.Click Hamburger Icon



2. Click on Learning Drop Down Menu

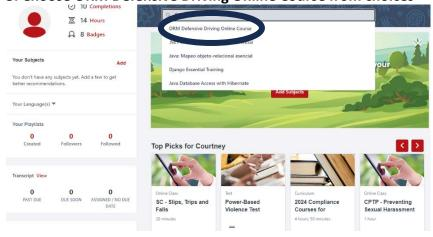


3. Click on Learner Home



....

5. Choose ORM Defensive Driving Online Course from choices



6. Launch course by pressing Register button

CURRICULUM

ORM Defensive Driving Online Course

Last Updated 01/11/2023 Duration 10 minutes

Details

This course is a mandatory UL Lafayette training program for University employees who drive state, rental or personal vehicles on University-approved business. The course is designed to train drivers in collision prevention techniques. NOTE: Current Louisiana state law requires all vehicles to have a minimum of 15/30/25 Liability Insurance Requirements.

Please refer to Section 18 of the EHS Policy for additional information on driver safety. To become an approved driver, the following steps will be necessary: 1) Choose "Request" to access the course. 2) Launch the course and complete the driver authorization form, submit, and mark the form section complete. 4) Complete the online defensive driving training. 5) Approval to drive is granted after the DA2054 has been cleared by EHS of safety violations.

By taking this course, you are acknowledging that you have authorization from your supervisor to



IF YOU PRESS REGISTER BUTTON AND YOU HAVE ALREADY COMPLETED TRAINING, AN ERROR MESSAGE WILL POP UP ALERTING YOU THAT YOU HAVE ALREADY COMPLETED THIS COURSE. IF YOU PRESS REQUEST BUTTON ANYWAY, CORNERSTONE WILL WIPE OUT YOUR PREVIOUS TRAINING COMPLETION



7. Press Open Curriculum Button

CURRICULUM

ORM Defensive Driving Online Course

Last Updated 01/11/2023 Duration 10 minutes

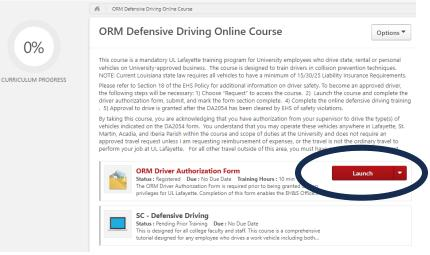
Details

This course is a mandatory UL Lafayette training program for University employees who drive state, rental or personal vehicles on University-approved business. The course is designed to train drivers in collision prevention techniques. NOTE: Current Louisiana state law requires all vehicles to have a minimum of 15/30/25 Liability Insurance Requirements.

Please refer to Section 18 of the EHS Policy for additional information on driver safety. To become an approved driver, the following steps will be necessary: 1) Choose "Request" to access the course. 2) Launch the course and complete the driver authorization form, submit, and mark the form section



8. Press Launch Button to fill out ORM Driver Authorization Form



9. Fill out personal information on DA2054 DA2054 - Driver Authorization

This form must be completed during the Defensive Driving Course. It is required for a driver to be added to the University Driver Safety Program list of approved drivers, set forth by the Division of Administration, Office of Risk Management.

All fields marked with an asterisk are required.

State of Louisiana

DRIVER AUTHORIZATION FORM

TO BE COMPLETED ANNUALLY, UPON CHANGE OF STATE OF ISSUANCE, CLASS OF LICENSE, AND/OR DRIVING RESTRICTION CHANGE Agency: University of Louisiana at Lafayette

First Name *

Courtney

Yongue

Employee Number (ULID) *

Department *	
Phone Number *	

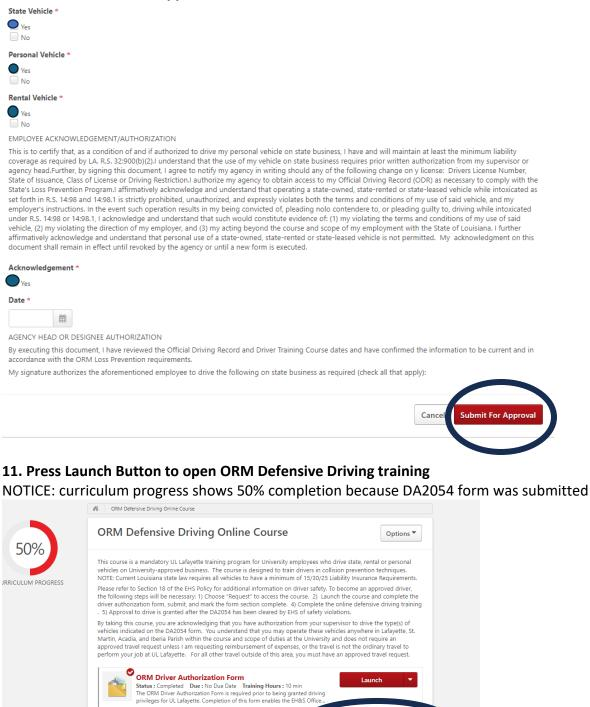
Drivers License Number *

State of Issuance (Drivers License) *

****DRIVER'S LICENSE NUMBER IS LOCATED ON YOUR DRIVER'S LICENSE****

If your driver's license is issued from a state other than Louisiana, the Office of Risk Management will ask you to request your official driving record from the Office of Motor Vehicles in the state from where you license is issued.

10. Check Yes on all three choices. Check Yes to acknowledgement. Enter date completed form. Press Submit For Approval button.



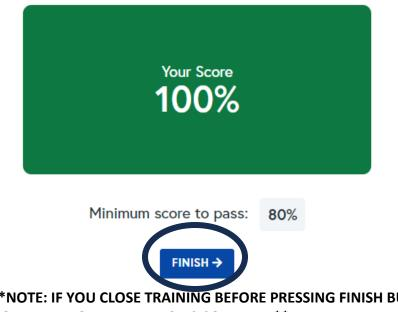
SC - Defensive Driving Due : No Due Date

Status : In Progress Due : No Due Date This is designed for all college faculty and staff. This course is a co tutorial designed for any employee who drives a work vehicle incl 12. Complete each section of course by watching videos and taking quiz at the end. You must score at least 80% to pass course.

Defensive Driving Full Course This course is a comprehensive tutorial designed for any employee who drives a work vehicle including both professional and nonprofessional drivers. The course content includes strategic driving tips and real-world Read More >		STAT COURSE
Course Sections Introduction About 2 Minutes Required	0 / 4 Complete 0000	Course Requirements
Complete "Introduction" to unlock the next section.		Course Details
Benefits of Strategic Driving	Locked	Typical Base Course Duration 21 Minutes
Five Strategic Driving Skills About 14 Minutes Required	Locked	Category Transportation
Final Assessment About 2 Minutes 80% required to pass Required	Locked	Course Coordinator

13. NOTE: Press <u>Finish</u> Button after completing course

Results:



NOTE: IF YOU CLOSE TRAINING BEFORE PRESSING FINISH BUTTON, CORNERSTONE WILL NOT MARK YOUR TRAINNIG AS COMPLETE

14. 100% CURRICULUM PROGRESS SHOWS COURSE COMPLETED ORM Defensive Driving Training is good for 3 years once completed.

